



No differential pressure is necessary for operation. When energized, the valve seat is opened directly.

In standard (NC) the valve closes with spring power.

R

Pressure controlled valve for high pressure applications

### **TECHNICAL SPECIFICATIONS**

Type of control	Direct pressure operated
Design	Poppet design
Connection	Sleeve connection G1/4 - G1/2 (BSP) Sleeve connection 7/16 - 13/16 (UNF)
Installation	Preferable with actuator upright
Pressure	0 - 1000 bar (see table on page 2)
Medium	Clean, neutral gaseous and liquid media
max. viscosity	22 mm²/s
Temperature range	Medium: -40 °C / +80 °C Environment: -20 °C / +60 °C
Body material	St. steel 1.4404 / 1.4462 / 1.4501
Metallic inner parts	St. steel
Sealing	PEEK, metallic
Pilot pressure	4 - 10 bar
Pilot medium	Clean, neutral gaseous

#### Pilot valve A7231/1002/....



3/2-way direct operated, NC G1/8, orifice 1.5mm, 0-8 bar brass / st.steel / FKM

### **VALVE FEATURES**

- For high pressure applications up to 1000 bar
- No pressure difference required
- High life time
- Simple compact valve design
- High-quality materials
- Reliable and sturdy sealing elements

### **FUNCTION**

NC - non energized closed



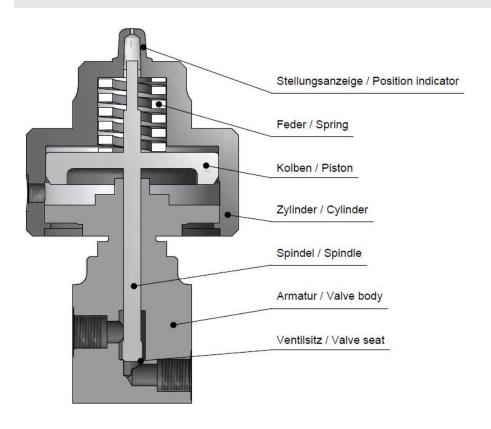
### **CERTIFICATES**



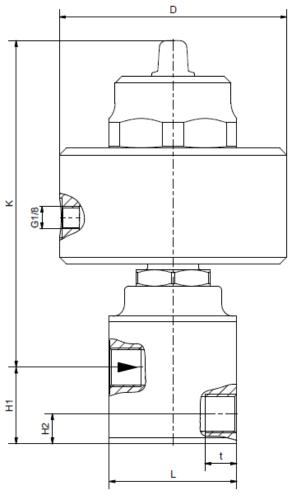


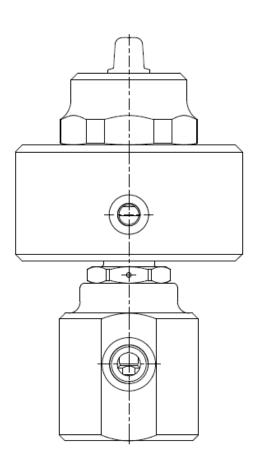
### **TECHNICAL FEATURES**

				max. pressure with actuator							
G	Seat Ø mm	Kv-value m³/h	Standard type	7303	7505	7008	7013				
1/8	1,0		8/100-31-1215	0-500	-	-	-				
1/4	4,0		8/100-45-1215	-	0-500	-	-				
1/4	8,0		8/100-49-1215	-	-	0-400	-				
7/16 UNF	0,5		8/100-3E-1215TT	0-1000	-	-	-				
9/16 UNF	4,0		8/100-45-1215TT	÷	-	0-700	-				
9/16 UNF	8,0		8/100-49-1215TT	-	-	-	0-1000				



## **DIMENSIONS**





Туре	8/100-31	8/100-45	8/100-49	8/100-3E-TT	8/100-45-TT	8/100-49-TT
G	1/8	1/4	1/4	7/16 UNF	9/16 UNF	9/16 UNF
D	on request	61	98	on request	98	149
K		143	141		141	192
H1		33	33		33	33
H2		13	13		13	13
L		55	55		55	55
t		13,5	13,5		10	10
kg		2,3	2,6		2,6	4,9

#### INFORMATION

- It is imperative to observe the installation and safety instructions in our operating and service manuals.
- Required ordering information: valve type, function NC/NO, pressure range, connection, nominal width, medium, flow rate, medium and ambient temperatures, connection voltage.
- For information on the heating and performance of solenoid coils, refer to the corresponding "Coils" data sheet.
- Detailed production-specific drawings and other technical information will be made available when an order is placed.

# R

### **PLEASE NOTE**

Each individual application decides which valve type is required, the main factor being the resistance of the materials to the operating medium. The correct selection of materials requires knowledge of the concentration, temperature and degree of contamination of the medium. Other criteria include the operating pressure and max. volumetric flow, since, in addition to high temperatures, high pressures and high flow rates must also be taken into account when selecting the materials.

All materials used for our valves, be it housing, seals or magnets, will be carefully selected in view of the different application areas. Any information given is non-binding and serves for orientation only. No claims under warranty can be derived therefrom.

### **ORDERING CODE**

Туре		Co	onnection	Во		dy	Sealing	,		Act	Actuator		Option	
8/100	-		6 8	-	0	8	1 5	-	7	1	0 5	-	ХX	
		48	G 1/4		08	St. ste	el 1.4462		7.	Close	d wo/ press.		TT	UNF
	:	58	G 3/8		12	St. ste	el 1.4501		8.	Open	wo/ press.		1W	Hydrogen
		68	G 1/2		13	St. ste	el 1.4404 *		9.	doubl	e-acting			
		A5	7/16-20						. 1	Stand	ard-Actuator			
	I	B5	9/16-18			00	metallic		. 3	Actua	tor-St. steel			
	(	C5	13/16-16			15	PEEK		. 5	Actua	tor-nickel-pl.			
										05	50 mm			
										80	80 mm			

13

125 mm

\* only in conjunction with option 1W for hydrogen applications.

GSR Ventiltechnik GmbH & Co. KG Im Meisenfeld 1 D-32602 Vlotho T +49 5228 779-0 info@ventiltechnik.de www.ventiltechnik.de

01.23 MK-MG V1